# TRaiCE

Daily Business Risk Detection & Monitoring (Al Based & Automated)

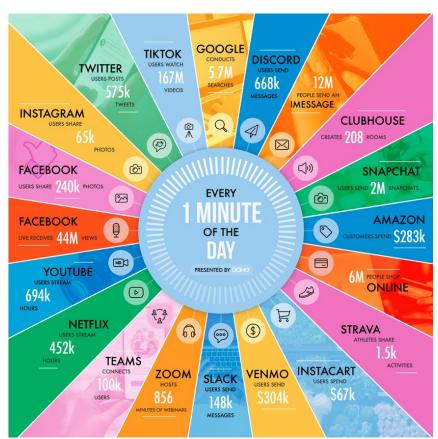
**INVESTMENT DECK** 



# **DIGITAL DATA & INSIGHTS**



# We are surrounded by data but starved for insights!



Source: World Economic Forum (<u>Data Never Sleeps 9.0</u>) How much data is generated every minute

# 90% of all the data generated is unstructured

But not effectively utilized in taking business decisions

### Why focus on unstructured data?

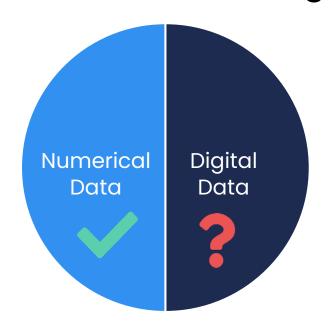
- Insights to reduce operational risks such as
  - ✓ Credit risk
  - ✓ Company risk
  - ✓ Counterparty risk
- Increase business competitiveness

### **PROBLEM STATEMENT**



Early indicators of business distress are found in the digital data on a business, but these are not part of current portfolio monitoring systems

# **Current Monitoring**



- Mostly focused on Numerical Data (bureau/internal)
- Leverage lagging indicators financial statements, bureau data
- Annual or Quarterly or Monthly reviews
- Subjective digital analysis, depends on personal biases
- Not fully automated

<sup>\*</sup> Digital Data includes public news feeds, social media (Twitter, Reddit, etc.), or commercial data providers such as LexisNexis, etc.



# **Digital Monitoring\* Challenges**

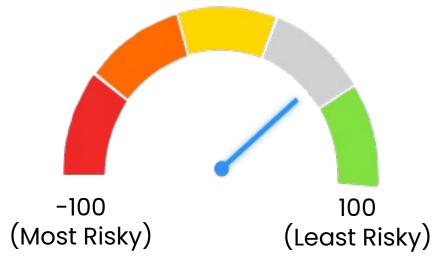
(when monitoring unstructured qualitative data)



<sup>\*</sup> Digital Data includes public news feeds, social media (Twitter, Reddit, etc.), or commercial data providers such as LexisNexis, etc.

## **TRaiCE Solution**

### **Business Sentiment Index (BSI)**



# Summarizes & quantifies digital information

- Deconstructs available data using AI
- Captures leading indicators of business distress
- Historical trends for 5+ years & ongoing daily
- Cuts down manual research time by over 90%











**Additional APIs** 

#### SaaS

**Business Sentiment Index** 

Watch Levels + Warnings
Using Adverse News

Business
Sentiment Index
(BSI)

Onboard new businesses automatically in < 24 hours with 5 years of history and index trends

- On-Prem or Cloud Install
- API + Application Access available

### **Enterprise SaaS**

Early Warning Risk Index

Early Warning Risk Levels + Alerts Using Business + BSI + Bureau Data

Early Warning
Risk Index
(EWR)

Credit Bureau +
Alternate Data Sources

Private and Confidential

### **PRODUCT SUMMARY**



# TRaiCE (a B2B SaaS platform)

- Automated system to detect and monitor business risk
- Risk derived from digital (non-financial) data and financial data daily
- Financiers alerted on Early Warning signals and Red Flags
- Automation leverages AI & ML

# Value Proposition

- ✓ Early problem recognition to reduce portfolio losses
- ✓ Improved regulatory compliance with robust exposure monitoring
- ✓ APIs enable easy workflow integrations to automate decisions
- ✓ Improved efficiency for analysts (cuts down manual research time >90%)







#### Co-founder & CEO

- 20+ years in IT
- Computer Science & Engineering
- Executive General Management
- Founded Menerva Software (2016) and TRaiCE (2021)











#### Co-founder & CTO

- 20+ years in IT
- Computer Science & Engineering
- MS Computer Science (UIC)
- Founded Menerva Software in 2016 and TRaiCE in 2021

Geetha Ramaswamy











Joe Kurian

Co-founder & CRO

- 20 years in Banking
- Economics (IIT Bombay)
- Commercial Lending
- Credit Risk













### Advisory Team







- 30 years in Banking
- Banker, Educator
- Risk Management, Capital Markets





Rajat Bhatia

- 34 years in Banking
- Serial Entrepreneur, Educator, Advisor
- Investment Banking, Hedge Funds





**Madhur Mehta** 

- 28 years in Banking
- Entrepreneur, Advisor
- Investment Banking, Capital Markets







Dipanjan Bhattacharjee

- 20 years in Banking
- Entrepreneur, Advisor
- Credit Risk, Risk Management

<sup>\*</sup> Product Team: Includes 15-member team of developers, devops, BA, QA & UX members in Kochi, India.



# **BUSINESS MODEL**



### **REVENUE MODEL**



### **Setup Fee**

One-time fee



### **Subscription Fee**

Monthly/Quarterly/Annual per user per month



### Pay as you use (API)

Monthly/Quarterly/Annual per business entity per month

#### **DEPLOYMENT MODEL**

#### **Cloud Model**

- Setup Fee
- Subscription Fee
  - Per user
  - Per business (Tiered Pricing)

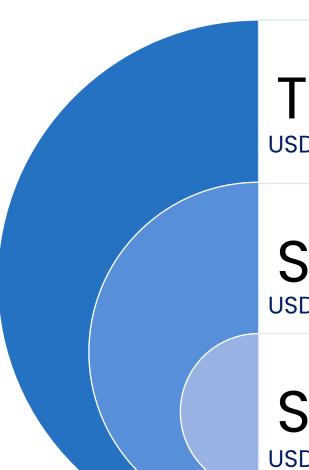
### **On-prem Model**

- Annual License Fee
- AMC

## **MULTI-BILLION DOLLAR MARKET OPPORTUNITY**



# Business Lending Portfolio Monitoring Market Size (Global)



TAM
USD 6 billion

- 81,500 financial institutions:
  - => 21,500 banks & 60,000 alternative lenders
- \$12 per business per month
- Median 500 businesses per financial institution

SAM
USD 2 billion

• 30,000 financial institutions => banks + alternative lenders

SOM
USD 500 million

 With the current business model, regional presence, and partnerships planned the estimated SOM is 25% of SAM

# **GO-TO MARKET STRATEGY**



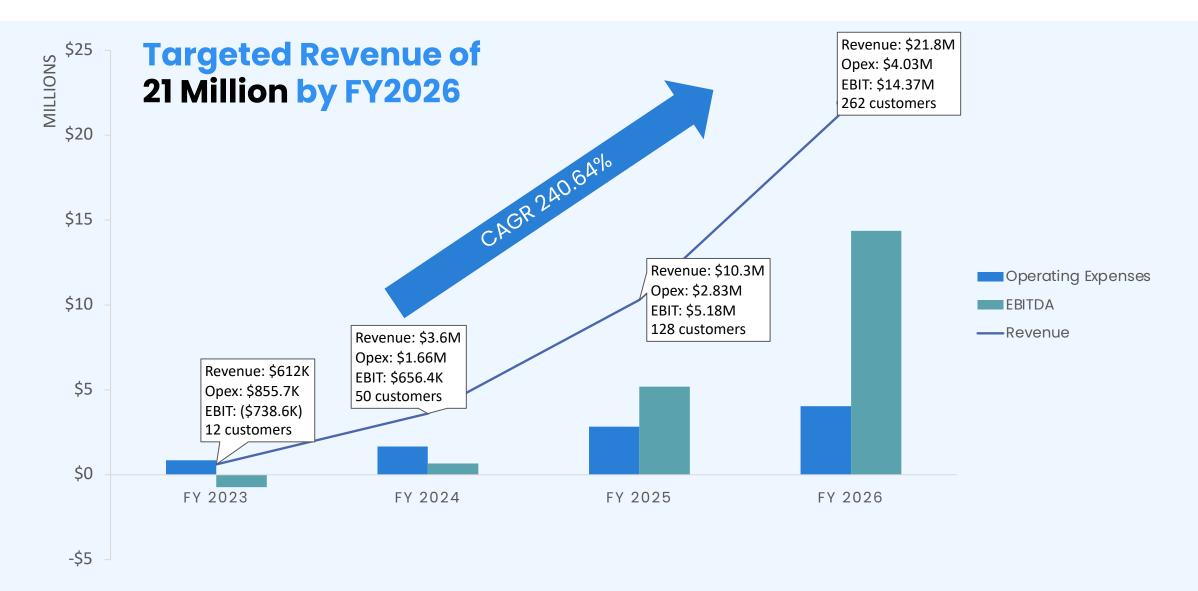
# Distribution

- ✓ Strategic Sales Partners
  - Banking Veterans
  - Cloud Hyperscalers (Azure Marketplace), API Hubs
  - Established Banking Vendors
- ✓ Direct Sales



# R FINANCIAL OVERVIEW





# **COMPETITIVE LANDSCAPE**



# **Direct Competitors**





# **Indirect Competitors**

**ASSET MANAGEMENT SYSTEMS** 

NEWS AGGREGATOR SYSTEMS











#### **APPLIED AI SYSTEMS**

A SIGNALAI ACCERN

# **Potential Competitors**

#### **RATING AGENCIES**









#### LOAN MANAGEMENT SYSTEMS











# **CORPORATE PROFILE & TRACTION**



#### **CORPORATE PROFILE**

Delaware Corporation - Traice Inc

100% Indian Subsidiary – Traice Analytics Solutions P Ltd

#### **CUSTOMERS**

#### 2 customers to date

- 1. US based spend management platform
  - Cloud deployment; per business billing
  - Using TRaiCE for portfolio monitoring
- 2. India based payment settlement organization
  - On-prem deployment
  - Implementation fees + AMC
  - Using TRaiCE for counterparty risk monitoring

#### **PILOTS**

- 2 pilots one each in US, Egypt
- 4 pilot discussions ongoing in the US

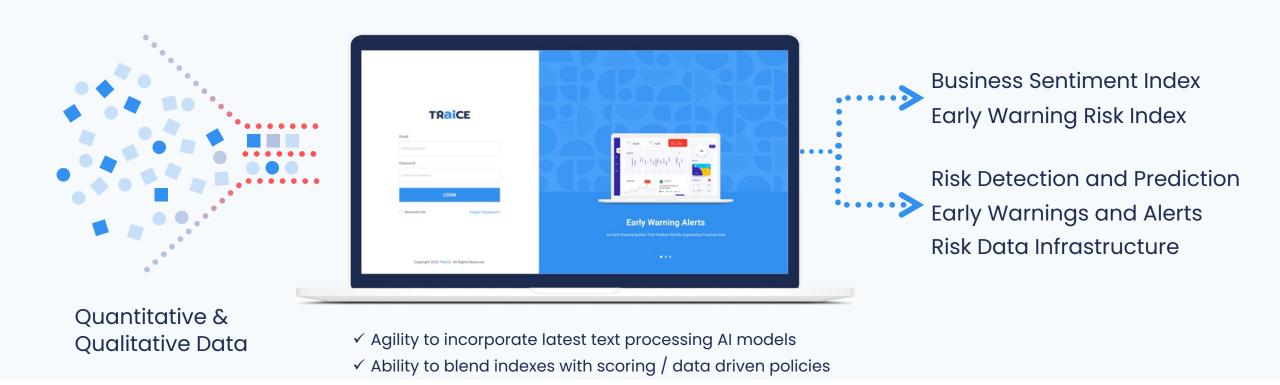
#### **OTHER**

- Sales partners signed up for US & MENA regions
  - Analytics Genie for the US
  - Finvent Solutions for the MENA region

# **TRaiCE VISION & DIFFERENTIATION**



To be a leading provider of risk indexes that complement the existing scoring and risk monitoring infrastructure





### **EXPECTATIONS FROM REVTECH LABS**



### **Access to Industry Connections**

- Corporate Partners in Financial Services
- Mentors/Industry leaders from traditional Financial Services & FinTechs
- RevTech Labs Alumni

### **Access to Funding**

**Access to Ecosystem Partners** 





# **BACKUP SLIDES**

# AN AWARD WINNING, REVENUE GENERATING FINTech



# WINNER'S CERTIFICATE

**Warmest Congratulations to** 

**Traice Analytics Solutions Pvt Ltd** 

for being the winner of the



under the use-case of
Predictive Analytics for Customer Retention

MONTH: AUG 2022



TRaiCE - Winner of the NASSCOM NIPP GCC FinTech award August 2022

Organized by NASSCOM in partnership with

- BNY Mellon,
- Wells Fargo,
- Mastercard,
- Fidelity Investments,
- Swiss Re,
- Chubb



## **PARTNERSHIPS & ASSOCIATIONS**



### **PARTNERSHIPS**

Microsoft Partner









TRaiCE is available as a <u>SaaS offer for Enterprise customers in the Microsoft Azure Marketplace</u>

### **INCUBATORS & ACCELERATORS**









# **CUSTOMER JOURNEY**

**BSI** 

Daily Risk Index

Regular SaaS

Customers:

Investors/Lenders





#### **Alternate BSI**

Daily Alternate Digital Index Enterprise SaaS

Uses specific/proprietary data

Customers: Hedge Funds, Mutual Funds

### Early Warning Risk (EWR)

Daily Early Warning Risk Index Enterprise SaaS

BSI/Alt-BSI + Financial Metrics
Custom EWR Index

Customers: Financial Institutions, Alternative Lenders

#### Customer

Portfolio of businesses Loans/Investments

Needs

- Wants to analyze daily risk for every business in the portfolio, and rank order them by risk
- Wants advanced models to compliment their scoring/risk infrastructure
- Eliminate unexpected portfolio shocks due to risky events

#### **Key Value Proposition**

- Daily 100% risk coverage of all businesses in the portfolio
- Get early alerts on risk events & red flags 24x7 and 3-6 months in advance
- Sit back, relax, stay on top of your portfolio confidently!





### **CREDIT RISK** (LENDING)

**Portfolio Monitoring** 

**Underwriting** 

**Prospecting** 

**Blended Scoring** 

## **COMPANY RISK (INVESTMENTS)**

**Portfolio Monitoring** 

**Prospecting** 

**Reputational Risk** 

**ESG Risk** 

#### **COUNTERPARTY RISK**

**Dealer Monitoring** (Auto Loans)

**Tenant Monitoring** (Real Estate)

**Broker Monitoring** (Mortgage brokers)

**Merchant Monitoring** 

**Vendor/Supplier Monitoring** 

**Partner Monitoring**